Tutorial: Registration and login

Some contents of this site are available only to registered users. Registration is free, but you must register to view certain pages.

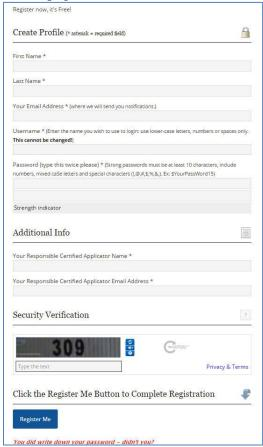
During the process you will create a user ID and Password to log in to the site.

• Input your contact information plus the name and email address of your Responsible Certified Applicator. We will send status information to your RCA as you progress through the course.

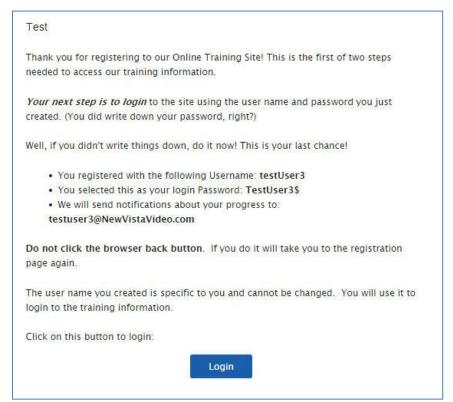
Once you have registered, you must then use your user ID and Password to login to the site to view the pages.

For a detailed description of the process continue below:

1. Enter your user information. All the fields are required. Then click on Register Me at the bottom of the page.



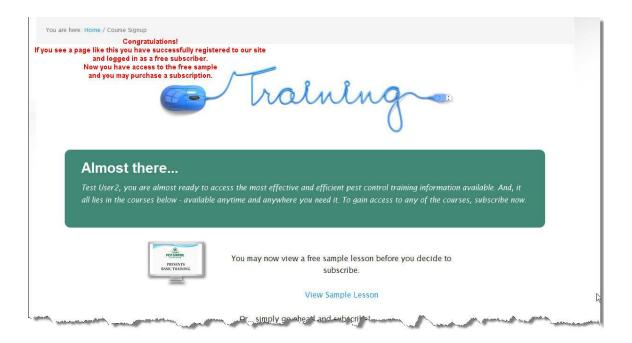
2. The next screen verifies your successful registration. If you don't see this page your registration did not complete for some reason. Click the login button to login to the site.



3. The next screen will allow you to enter your new Username and Password to access the site.



4. When you are loggged in you will initially see the course signup page like this:



You may now continue to view the sample, or subscribe to the courses.